OFFENDERS IN NEW JERSEY CORRECTIONAL INSTITUTIONS ON JANUARY 2, 2018, BY AGE

The age of the offender is the chronological age as of January 2, 2018.

OFFENDERS IN CORRECTIONAL INSTITUTIONS BY AGE

Age	Tota	al	Male Offe Other Fa		Youth C	omplex	AD	тс	Edna I	Mahan	Halfway County Reen St. Fra	Jails, ´ try,
	#	%	#	%	#	%	#	%	#	%	#	%
TOTAL OFFENDERS	19,453	100%	12,950	100%	2,558	100%	469	100%	599	100%	2,877	100%
< 17 Years	0	0%	0	0%	0	0%	0	0%	0	0%	0	0%
17 Years	0	0%	0	0%	0	0%	0	0%	0	0%	0	0%
18-20 Years	319	2%	18	0%	253	10%	3	1%	7	1%	38	1%
21-22 Years	899	5%	123	1%	616	24%	13	3%	13	2%	134	5%
23-24 Years	1,290	7%	289	2%	730	29%	14	3%	41	7%	216	8%
25-27 Years	2,227	11%	999	8%	781	31%	23	5%	73	12%	351	12%
28-30 Years	2,167	11%	1,605	12%	158	6%	28	6%	56	9%	320	11%
31-33 Years	1,863	10%	1,466	11%	10	0%	33	7%	65	11%	289	10%
34-36 Years	1,815	9%	1,455	11%	3	0%	30	6%	57	10%	270	9%
37-39 Years	1,644	8%	1,323	10%	1	0%	27	6%	41	7%	252	9%
40-44 Years	2,102	11%	1,602	12%	2	0%	69	15%	70	12%	359	12%
45-49 Years	1,846	9%	1,453	11%	1	0%	60	13%	63	11%	269	9%
50-54 Years	1,359	7%	1,093	8%	0	0%	55	12%	48	8%	163	6%
55-59 Years	936	5%	748	6%	1	0%	49	10%	41	7%	97	3%
60-64 Years	499	3%	418	3%	2	0%	23	5%	16	3%	40	1%
65+ Years	422	2%	358	3%	0	0%	42	9%	8	1%	14	0%
Not Coded	65	0%	0	0%	0	0%	0	0%	0	0%	65	2%

- The median age for all inmates is 35 years.
- Two percent (2%) of all offenders are 20 years of age or younger.
- Thirty-four percent (34%) of all offenders are between the ages of 21-30.
- Twenty-seven percent (27%) of all offenders are 31 to 39 years of age.
- Thirty-seven percent (37%) of all offenders are 40 years of age and older.

Prison Complex Offenders By Age

Institution	Total	< 17 Years	17 Years	18-20 Years	21-22 Years	23-24 Years	25-27 Years	28-30 Years	31-33 Years	34-36 Years	37-39 Years	40-44 Years	45-49 Years	50-54 Years	55-59 Years	60-64 Years	65+ Years	Not Coded
Bayside	1,036	0	0	0	2	18	107	201	151	128	100	116	99	56	32	19	7	_
Main	100%	0%	0%	0%	0%	2%	10%	19%	15%	12%	10%	11%	10%	5%	3%	2%	1%	0%
Bayside	454	0	0	0	0	3	21	59	54	56	53	62	59	53	24	7	3	0
Farm	100%	0%	0%	0%	0%	1%	5%	13%	12%	12%	12%	14%	13%	12%	5%	2%	1%	0%
Bayside Total	1,490	0	0	0	2	21	128	260	205	184	153	178	158	109	56	26	10	0
	100%	0%	0%	0%	0%	1%	9%	17%	14%	12%	10%	12%	11%	7%	4%	2%	1%	
CRAF	146	0	0	0	0	0	4	24	25	15	19	11	23	15	4	5	1	0
Jones Farm	100%	0%	0%	0%	0%	0%	3%	16%	17%	10%	13%	8%	23 16%	10%	3%	3%	1%	
CRAF	480	0	0	7	25	43	58	60	58	51	38	48	38	29	13	6	6	0
Reception	100%	0%	0%	1%	5%	9%	12%	13%	12%	11%	8%	10%	8%	6%	3%	1%	1%	
			_															
CRAF Total	626 100%	0 0%	0 0%	7 1%	25 4%	43 7%	62 10%	84 13%	83 13%	66 11%	57 9%	59 9%	61 10%	44 7%	17 3%	11 2%	7 1%	
	10070	070	0,70	. , 0	.,,	. , 0	. 6 7 6	.0,0	.070	1176	0,0	0,0	. 0 70	. , ,	0,70		. , ,	0,0
East Jersey Main	1,174 100%	0 0%	0 0%	0 0%	0 0%	5 0%	38 3%	58 5%	101 9%	119 10%	118 10%	185 16%	191 16%	131 11%	117 10%	67 6%	44 4%	
East Jersey Camp	45	0	0	0	0	1	1	3	6	2	6	7	6	4	7	2	0	0
	100%	0%	0%	0%	0%	2%	2%	7%	13%	4%	13%	16%	13%	9%	16%	4%	0%	0%
East Jersey Total	1,219	0	0	0	0	6	39	61	107	121	124	192	197	135	124	69		
	100%	0%	0%	0%	0%	0%	3%	5%	9%	10%	10%	16%	16%	11%	10%	6%	4%	0%

Prison Complex Offenders By Age

Institution	Total	< 17 Years	17 Years	18-20 Years	21-22 Years	23-24 Years	25-27 Years	28-30 Years	31-33 Years	34-36 Years	37-39 Years	40-44 Years	45-49 Years	50-54 Years	55-59 Years	60-64 Years	65+ Years	Not Coded
Midstate	676	0	0	0	36	61	101	87	58	52	68	75	56	39	33	9	1	0
	100%	0%	0%	0%	5%	9%	15%	13%	9%	8%	10%	11%	8%	6%	5%	1%	0%	0%
NJ State Prison	1,494	0	0	2	12	43	71	118	150	141	141	193	195	168	115	61	84	
	100%	0%	0%	0%	1%	3%	5%	8%	10%	9%	9%	13%	13%	11%	8%	4%	6%	0%
Northern	1,971	0	0	4	8	20	146	266	196	216	208	246	239	182	99	80	61	0
Main	100%	0%	0%	0%	0%	1%	7%	13%	10%	11%	11%	12%	12%	9%	5%	4%	3%	0%
Northern	443	0	0	4	14	19	43	63	69	68	45	49	31	18	14	5	1	0
Ad Seg Male	100%	0%	0%	1%	3%	4%	10%	14%	16%	15%	10%	11%	7%	4%	3%	1%	0%	0%
Northern Total	2,414	0	0	8	22	39	189	329	265	284	253	295	270	200	113	85	62	0
Trotain Total	100%	0%	0%	0%	1%	2%	8%	14%	11%	12%	10%	12%	11%	8%	5%	4%	3%	0%
	4 000						400				400		400	400			- 40	
Southern	1,693	0	0	0	2	9	122	259	244	239	183	220	183	109	76	34	13	
	100%	0%	0%	0%	0%	1%	7%	15%	14%	14%	11%	13%	11%	6%	4%	2%	1%	0%
South Woods	3,338	0	0	1	24	67	287	407	354	368	344	390	333	289	214	123	137	0
	100%	0%	0%	0%	1%	2%	9%	12%	11%	11%	10%	12%	10%	9%	6%	4%	4%	0%
Subtotal	12,950	0	0	18	123	289	999	1,605	1,466	1,455	1,323	1,602	1,453	1,093	748	418	358	0
Male Offenders in Other Facilities	100%	0%	0%	0%	1%	2%	8%	12%	11%	11%	10%	12%	11%		6%	3%	3%	

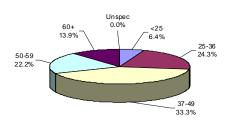
Prison Complex Offenders By Age

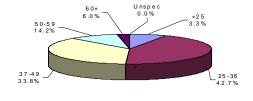
Institution	Total	< 17 Years	17 Years	18-20 Years	21-22 Years	23-24 Years	25-27 Years	28-30 Years	31-33 Years	34-36 Years	37-39 Years	40-44 Years	45-49 Years	50-54 Years	55-59 Years	60-64 Years	65+ Years	Not Coded
ADTC	469	0	0	3	13	14	23	28	33	30	27	69	60	55	49	23	42	0
	100%	0%	0%	1%	3%	3%	5%	6%	7%	6%	6%	15%	13%	12%	10%	5%	9%	0%
Subtotal	13,419	0	0	21	136	303	1,022	1,633	1,499	1,485	1,350	1,671	1,513	1,148	797	441	400	0
	100%		0%	0%	1%	2%	8%	12%	11%	11%	10%	12%	11%	9%	6%	3%	3%	0%
Mahan - Female	599	0	0	7	13	41	73	56	65	57	41	70	63	48	41	16	8	0
Prison	100%	0%	0%	1%	2%	7%	12%	9%	11%	10%	7%	12%	11%	8%	7%	3%	1%	0%
Total Prison	14,018	0	0	28	149	344	1,095	1,689	1,564	1,542	1,391	1,741	1,576	1,196	838	457	408	0
Complex	100%	0%	0%	0%	1%	2%	8%	12%	11%	11%	10%	12%	11%	9%	6%	3%	3%	0%

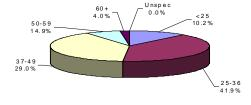
ADTC

MALE OFFENDERS IN OTHER FACILITIES

FEMALE OFFENDERS







The median age at ADTC is 44 years.

Thirty-six percent (36.1%) of the ADTC offenders are 50 years of age or older. This may be compared with 20.2% of Male Offenders in Other Facilities and 18.9% of female (Edna Mahan) offenders.

The median age for Male Offenders in Other Facilities is 38 years.

Forty-two percent (42.7%) of Male Offenders in Other Facilities are age 25 to 36 (ADTC excluded).

The median age for female inmates (Edna Mahan) is 36 years.

Forty-one percent (41.9%) of the women at Edna Mahan are age 25 to 36.

Youth Complex Offenders By Age

Institution	Total	< 17 Years	17 Years	18-20 Years	21-22 Years	23-24 Years	25-27 Years	28-30 Years	31-33 Years	34-36 Years	37-39 Years	40-44 Years	45-49 Years	50-54 Years	55-59 Years	60-64 Years	65+ Years	Not Coded
Garden State	1,254	0	0	134	304	367	381	57	2	2	1	2	1	0	1	2	0	0
	100%	0%	0%	11%	24%	29%	30%	5%	0%	0%	0%	0%	0%	0%	0%	0%	0%	0%
Mountainview	649	0	0	83	165	161	210	27	3	0	0	0	0	0	0	0	0	0
	100%	0%	0%	13%	25%	25%	32%	4%	0%	0%	0%	0%	0%	0%	0%	0%	0%	0%
Wagner	302	0	0	5	67	114	90	24	2	0	0	0	0	0	0	0	0	0
Main	100%	0%	0%	2%	22%	38%	30%	8%	1%	0%	0%	0%	0%	0%	0%	0%	0%	0%
Wagner	255	0	0	29	66	62	67	31	0	0	0	0	0	0	0	0	0	0
Ad Seg	100%	0%	0%	11%	26%	24%	26%	12%	0%	0%	0%	0%	0%	0%	0%	0%	0%	0%
Wagner	98	0	0	2	14	26	33	19	3	1	0	0	0	0	0	0	0	0
Minimum Units	100%	0%	0%	2%		27%			3%	1%	0%	0%		_	0%	0%	_	0%
Wagner	655	0	0	36	147	202	190	74	5	1	0	0	0	0	0	0	0	0
Total	100%	0%	0%	5%		31%			1%	0%	0%	0%			0%	0%	0%	0%
Total Youth Complex	2,558	0	0	253	616	730	781	158	10	3	1	2	1	0	1	2	0	0
	100%	0%	0%	10%	24%	29%	31%	6%	0%	0%	0%	0%	0%	0%	0%	0%	0%	0%

Offenders In Halfway Houses, County Jails, Reentry, and St. Francis By Age

Institution	Total	< 17 Years	17 Years	18-20 Years	21-22 Years	23-24 Years	25-27 Years	28-30 Years	31-33 Years	34-36 Years	37-39 Years	40-44 Years	45-49 Years	50-54 Years	55-59 Years	60-64 Years	65+ Years	Not Coded
Central Medical Unit	6	0	0	0	0	0	0	0	1	0	0	0	0	1	1	1	2	0
	100%	0%	0%	0%	0%	0%	0%	0%	17%	0%	0%	0%	0%	17%	17%	17%	33%	0%
County Jail	86	0	0	2	0	3	3	4	0	2	2	2	2	0	0	0	1	65
	100%	0%	0%	2%	0%	3%	3%	5%	0%	2%	2%	2%	2%	0%	0%	0%	1%	76%
Reentry	126	0	0	0	9	22	32	20	12	11	7	6	3	4	0	0	0	0
	100%	0%	0%	0%	7%	17%	25%	16%	10%	9%	6%	5%	2%	3%	0%	0%	0%	0%
Halfway House	2,659	0	0	36	125	191	316	296	276	257	243	351	264	158	96	39	11	0
	100%	0%	0%	1%	5%	7%	12%	11%	10%	10%	9%	13%	10%	6%	4%	1%	0%	0%
Total Halfway Houses, County Jails, Reentry,	2,877	0	0	38	134	216	351	320	289	270	252	359	269	163	97	40	14	65
St. Francis	100%	0%	0%	1%	5%	8%	12%	11%	10%	9%	9%	12%	9%	6%	3%	1%	0%	2%

YOUTH COMPLEX

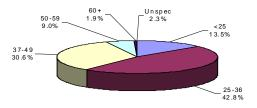
30+ Unspec 0.8% 0.0% 16-20 9.9% 25-30 36.7%

The median age for the youth complex is 24 years.

Eighty-nine percent (89.3%) of all youth complex inmates are between the ages of 21 and 30.

Sixty-two percent (62.5%) are less than 25 years of age.

HALFWAY HOUSES, COUNTY JAILS, REENTRY, ST. FRANCIS



The median age for offenders in Halfway Houses, County Jails, Reentry, and St. Francis is 34 years.

The median age for offenders housed in county jails is 29 years; while offenders in halfway houses have a median age of 35 years.